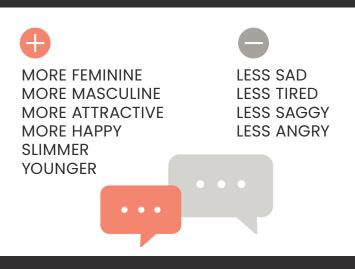
THE filler ACADEMY

TREATMENT PLANNING

MORE DETAILED KNOWLEDGE IN OUR F3 COURSE!

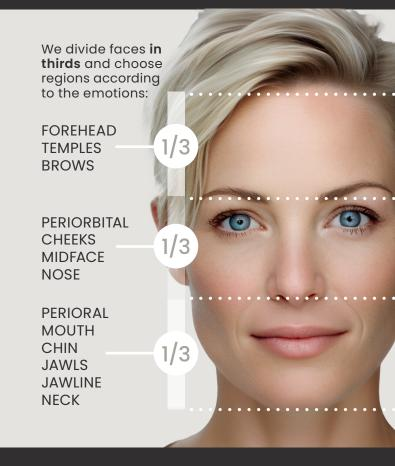
1. PATIENTS PROBLEM

2. DIVIDING IN THIRDS





The severity of aging in the specific region needs to be determined to create a treatment plan. Go to the next page to see the scales.



5. CHOOSING VECTORS

4. CHOOSING THIRDS

HORIZONTAL

CaHa DILUTE

HifU - EBD

THREADS

PROJECTION

HA in BOLUS

CaHa in BOLUS

LIPOLYTIC DRUGS

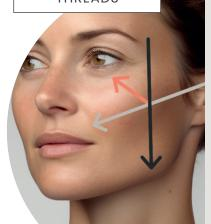
FAT GRAFTING

VERTICAL

HA in BOLUS

CaHa in BOLUS

THREADS



Each region should be **specified** with the scales accordingly. Depending on severity the third of the region or the third above should be included in the **treatment plan**. Severity also determines the amount of product or energy applied.

GRADE 0-1 GRADE 2-3 GRADE 4

TREATING ONE THIRD TREATING ONE THIRD

TREATING
UPPER
THIRD

TREATING ALL THIRDS

PROBABLY SURGICAL

THE filler ACADEMY

TREATMENT PLANNING

MORE DETAILED KNOWLEDGE IN OUR F3 COURSE!

GRADING WITH SCALES

INFRA-ORBITAL HOLLOW AT REST



UPPER CHEEK FULLNESS AT REST



LOWER CHEEK FULLNESS AT REST



JAWLINE AT REST

